Data about University of Florida Students from the 2013 SERU Survey

Dr. Jeanna Mastrodicasa Assistant Vice President for Student Affairs Division of Student Affairs jmastro@ufl.edu



What is SERU?



Student survey began in the University of California system: Student Experience in Research Universities

Developed by UC Berkeley Center for Studies in Higher Education

Tailored to research universities and opened to AAU members outside California in 2009

Surveyed all undergraduate students – not a sample! UF had a 58% response rate in 2013

Other 2013 universities: Indiana, Purdue, Texas A&M, Iowa, Minnesota, Rutgers, Michigan, Oregon, Texas, Virginia, North Carolina, Pittsburgh

2013 Time Usage of UF Students compared to AAU peers

• More:

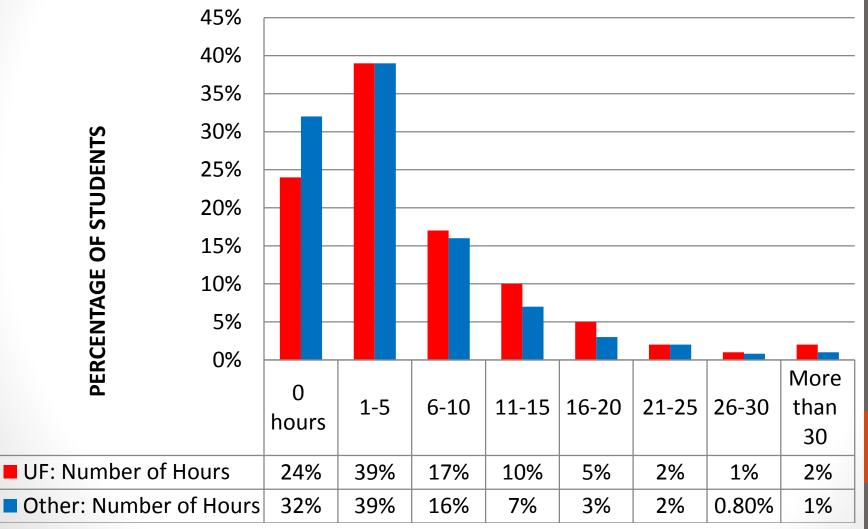
- Participating in student organizations
- Exercising
- Partying

• Less:

- Attending class, discussion sections, labs
- Preparing for studying and other academic activities outside of class
- Working

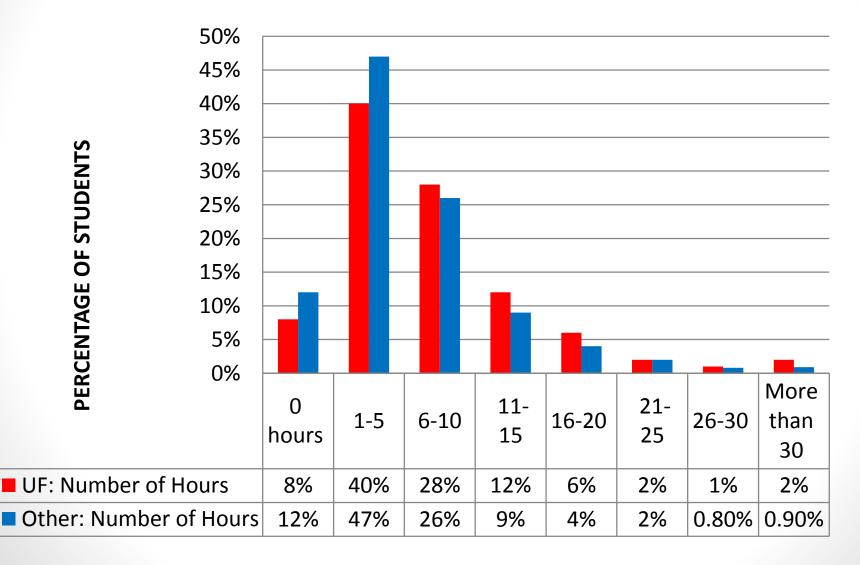
Hours Participating in Student Organizations Per Week





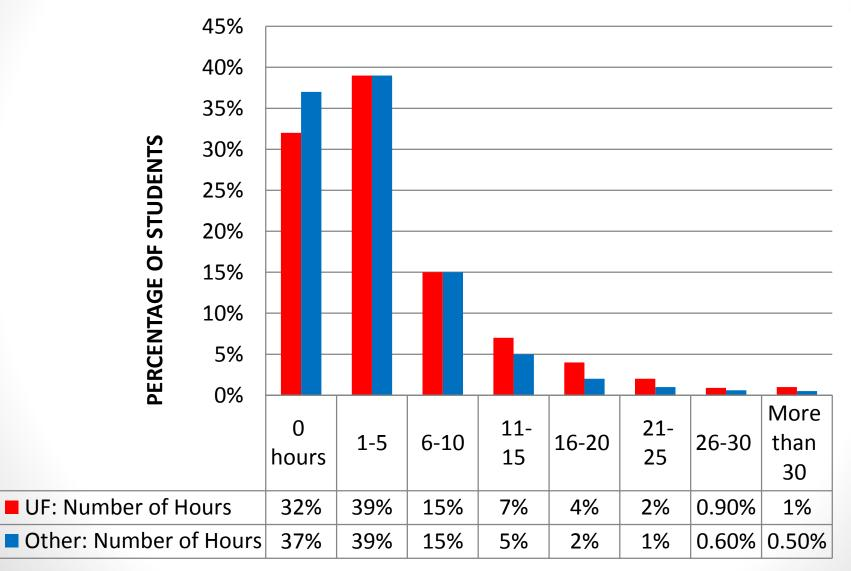
Hours Exercising/ Recreational Sports Per Week

5



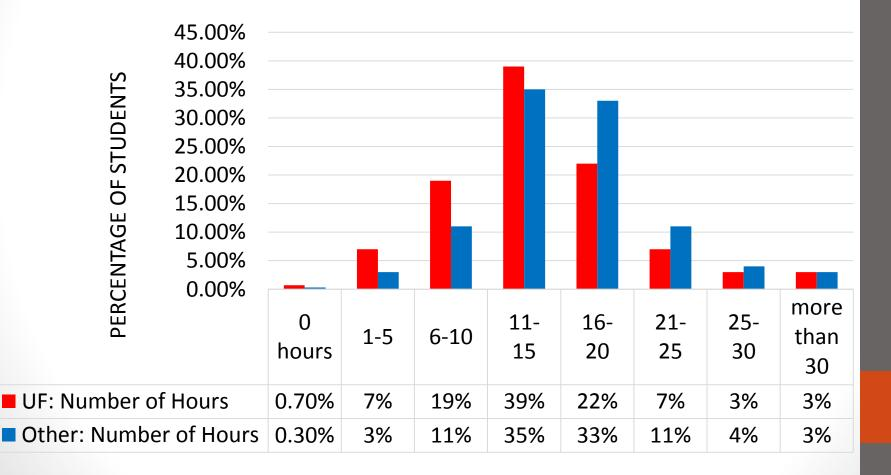
Hours Partying Per Week





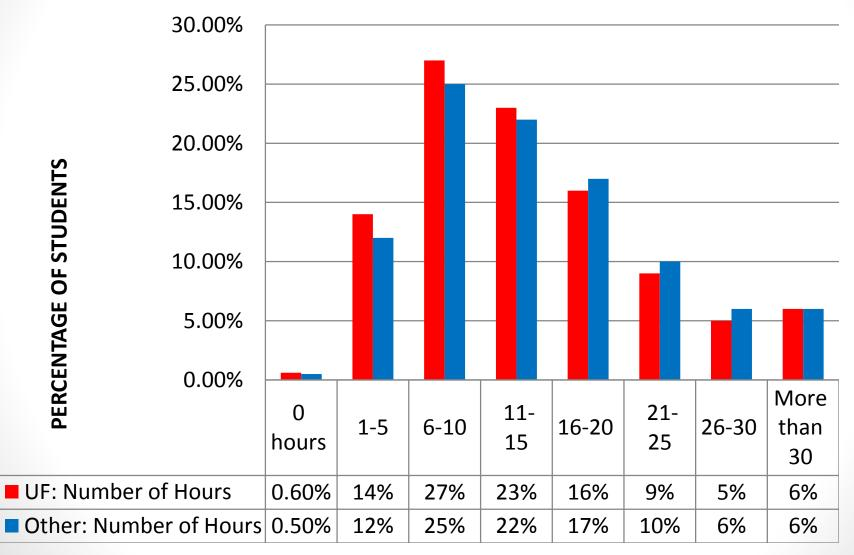
Hours Attending Classes, Discussion Sections, or Labs Per Week





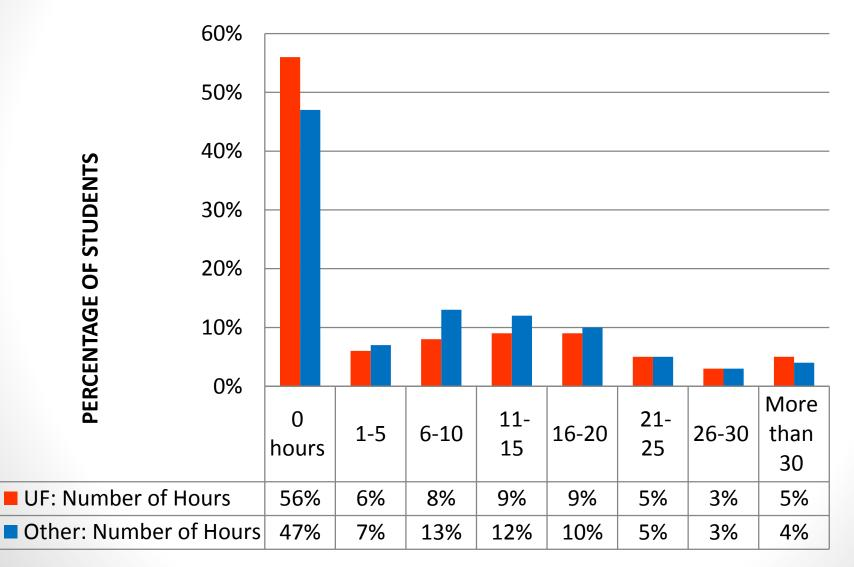
Hours Studying and Other Academic Activities Outside of Class Per Week





Hours Working Per Week





Student satisfaction, use of services, and helpfulness of services

2013 Results: UF compared to Peers



Satisfaction with (satisfied or very satisfied)	UF	Peers
Academic experience	65%	65%
Social experience	69%	64%
Value of your education for the price	63%	53%
Faculty quality	58%	65%
Advising by school/college staff	52%	51%
Access to small classes	41%	43%
Availability of courses for graduation	56%	52%

2013 Results: UF compared to Peers



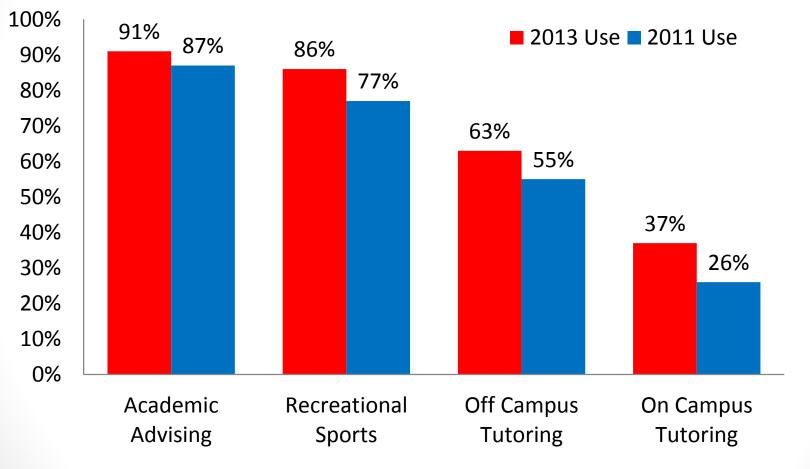
Experiences (have done or now doing)	UF	Peers
Research project, creative activity/paper in course	74%	79%
Course with international or global focus	42%	39%
Know at least one faculty well enough for reference	59%	70%
Study 16 or more hours per week	36%	39%

2013 Results: UF compared to Peers

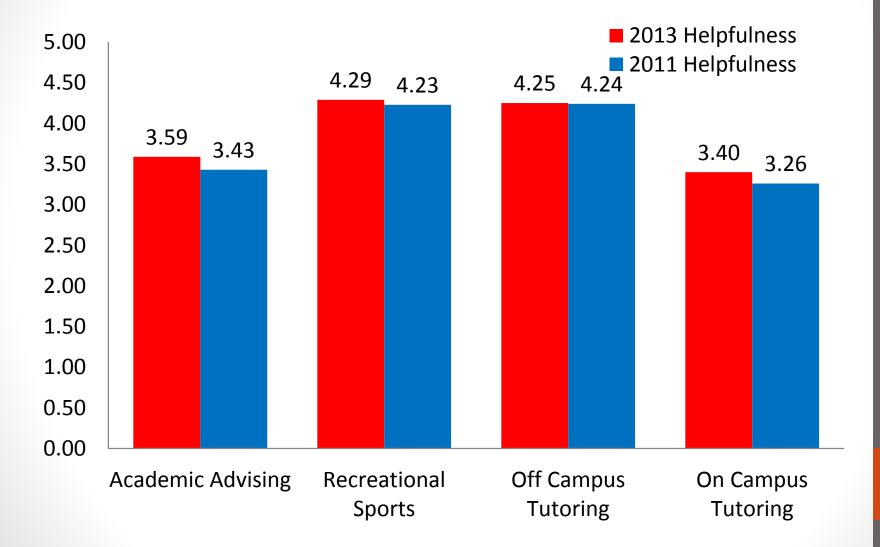


Agreement with	UF	Peers
Would still choose to enroll again (agree or strongly agree)	79 %	74%
Feel that you belong at your institution (agree or strongly agree)	76%	72%
Important to graduate in four years (very important or essential)	50%	65%
Intend to go to graduate or professional school after graduation (agree or strongly agree)	52%	38%

Use of Student Services



Helpfulness of Student Services (1-5 scale)

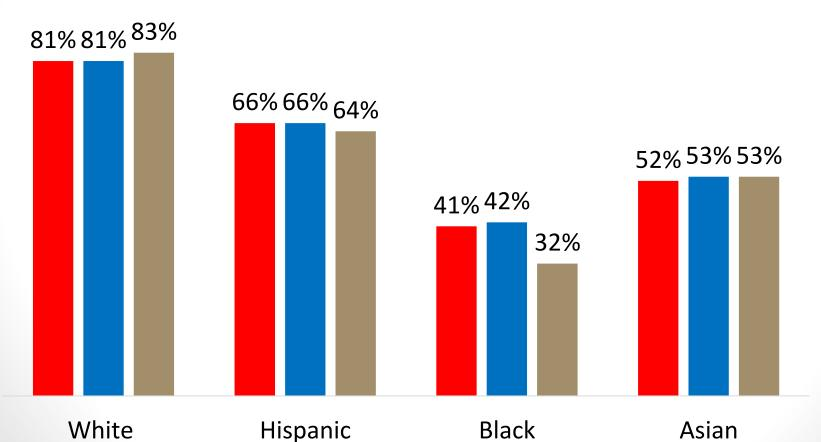


Differences in Sub-Populations of UF Students

Students of My Race/ Ethnicity Are Respected on Campus

Percentage of UF students who agree or strongly agree

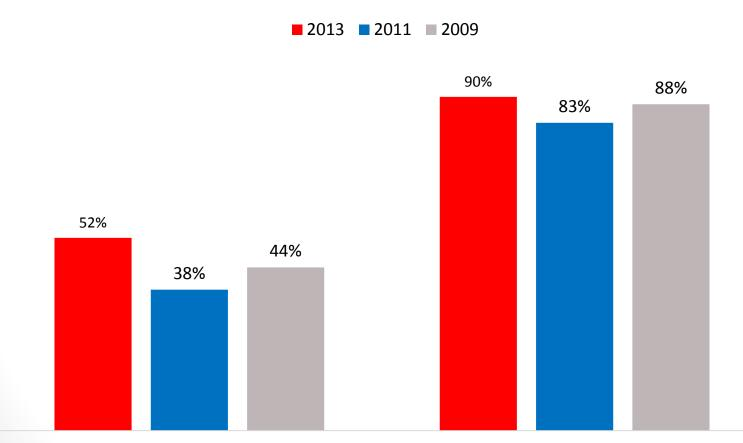
2013 **2**011 **2**009



Students of My Sexual Orientation Are Respected on This Campus



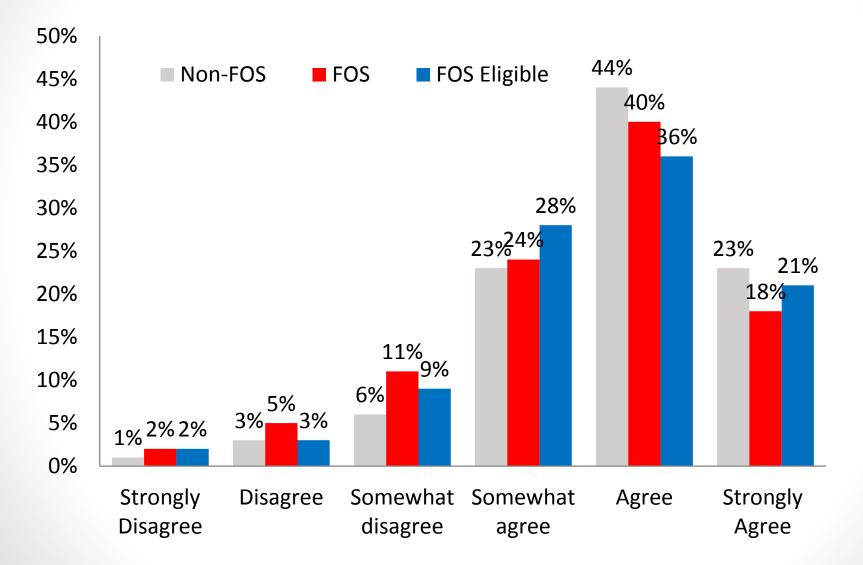
Percentage of students who agree or strongly agree



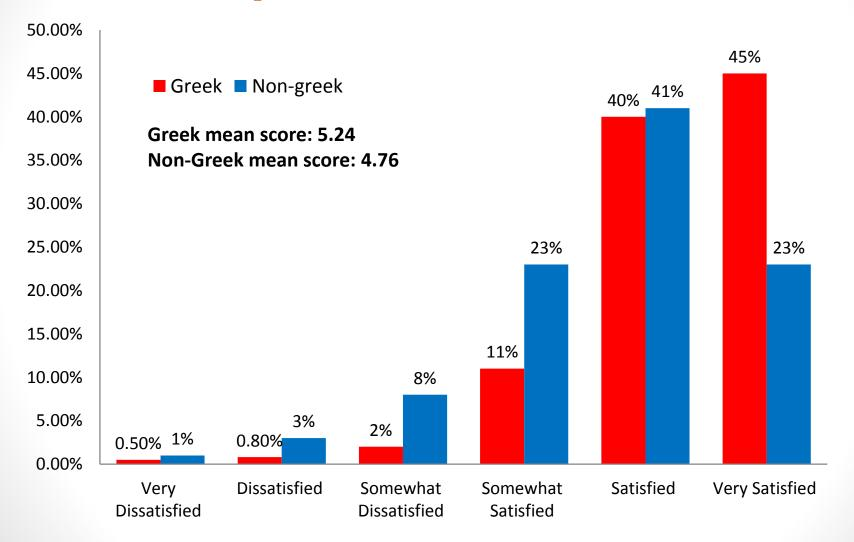
Gay/Lesbian

Heterosexual

Florida Opportunity Scholar (FOS), Non-FOS, and FOS eligible student opinions about the following statement: "Students are respected here regardless of their economic or social class"



Sorority and Fraternity Members Satisfaction with the Overall Social Experience at UF

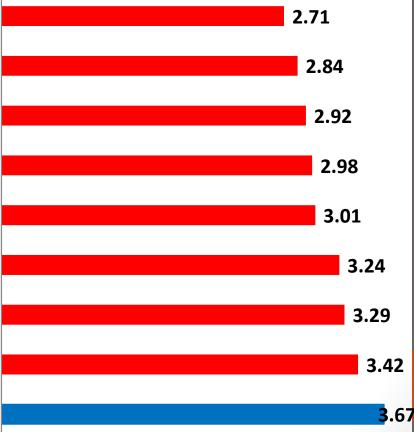


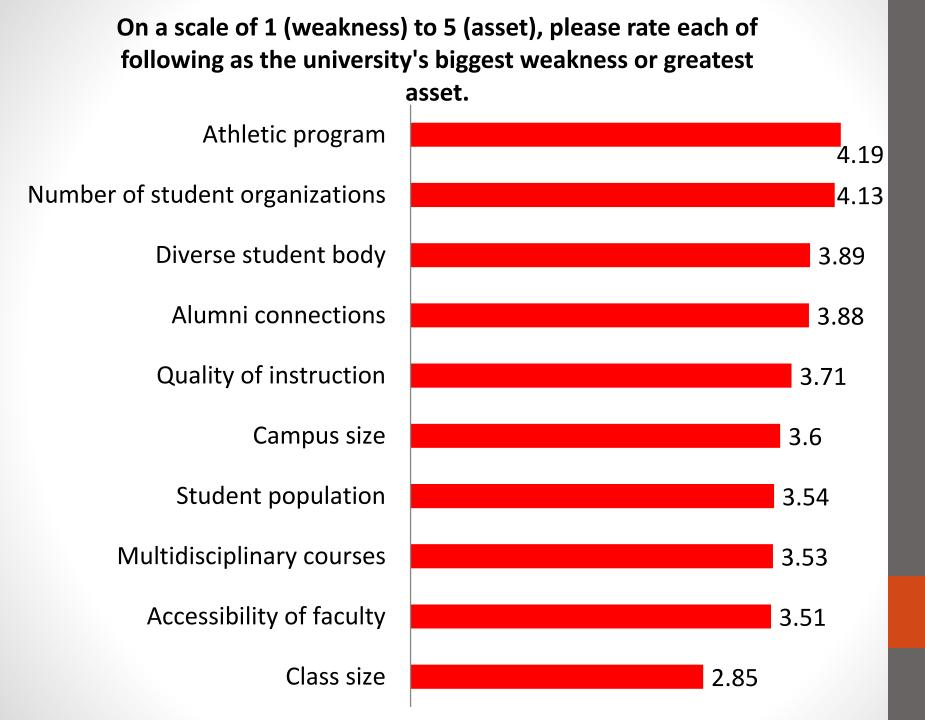
Sorority and Fraternity Members at UF (1-6 scale)

Level of Agreement with	Greek students	Non-Greek students
I feel I belong at this campus	5.25	4.89
Knowing what I know now, I would still choose to enroll at this campus	5.21	5.02
UF has a strong commitment to undergraduate education	4.66	4.62
The emphasis on research detracts from the quality of teaching on this campus	3.48	3.42

To help inform our future discussions at UF regarding student facility needs, please rate, on a scale of 1 to 5, the needs for the following facilities:

Expansion of outdoor recreation fields Additional space for personal counseling Additional career resource center space Lodging at Lake Wauburg for overnight... Expansion of indoor recreational facilities Recreational space on east campus Additional campus pool or enhanced pool... Additional lounge space/center Additional study space/center





For more information...

- Student Experience in Research University (SERU) results: ir.ufl.edu (sortable by college and major)
- Graduation Exit Survey: ir.ufl.edu
- Student Affairs: ufsa.ufl.edu
- Contact Dr. Jeanna Mastrodicasa, <u>jmastro@ufl.edu</u>, 392-1265, 155 Tigert Hall