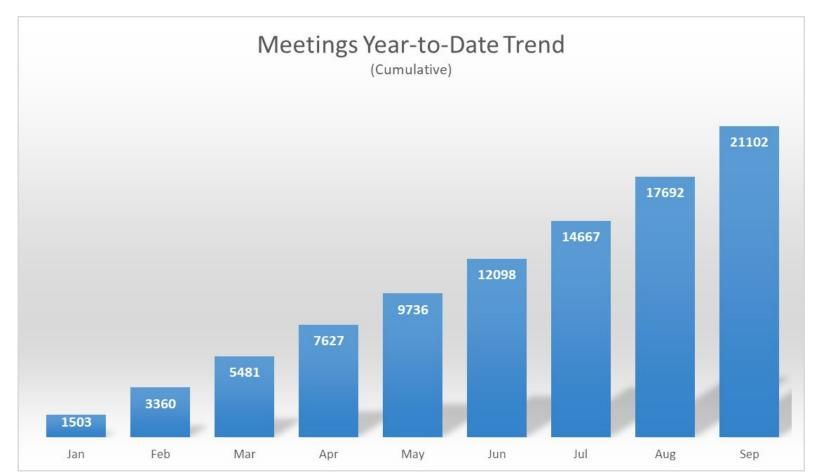
September 2018 UFIT ICT Quarterly Metrics

Powering Operational Efficiency for UFIT

UF Information Technology

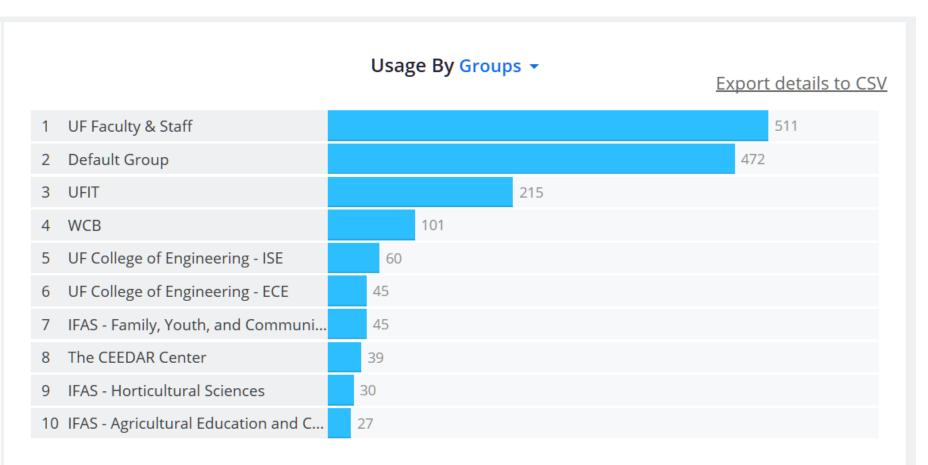
Rise to Five

• Zoom Meetings Usage



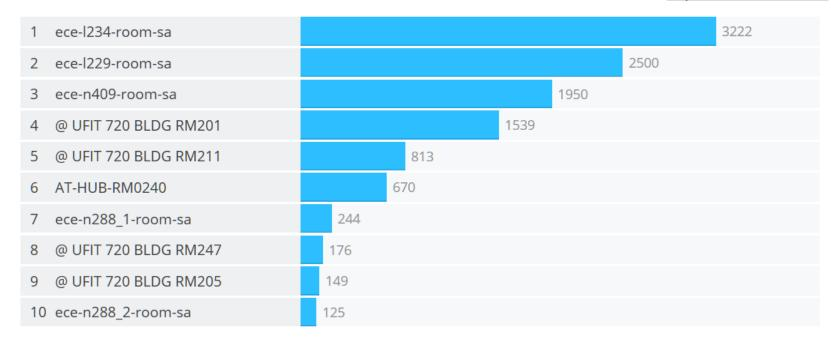
UF Information Technology

• Zoom Meetings Usage: By Groups – September 2018



UF Information Technology

• Zoom Meetings Usage: Top Zoom Rooms – September 2018



Top 25 meeting minutes of Zoom Rooms -

Export details to CSV



• Zoom Meetings Usage: Top 10 Locations – September 2018

Top 10 Locations By Meeting Participants -

Export details to CSV

		· · ·	
1	United States		17463
2	📲 United Kingdom	49	
3	💽 Brazil	45	
4	💽 Canada	40	
5	🚰 China	37	
6	🥅 Germany	23	
7	🔚 Haiti	15	
8	Mexico	15	
9	🧮 Puerto Rico	14	
10		12	
		•	



Zoom Update

- Why? Cloud service grown from grassroots users that preferred Zoom since it is easy, reliable and has a lower cost. UF built this service offering leveraging original investment:
 - https://news.it.ufl.edu/infrastructure/zoom-collaboration-service-available-at-uf/
- Current Initiatives:
 - Using SAML attributes to place users in correct groups...e.g. UFHealth user logs in, it will place them in the appropriate group...in this case to the PHI group that does not allow cloud recording.
 - Webinars: Some departments want to own their own webinar license, so we're finalizing how to order and rebill for webinar licenses
 - Zoom Rooms: Same departments needing Zoom Room licenses will be rebilled annually.
- Getting Started Info:
 - https://video.ufl.edu/conferencing/zoom/
 - https://support.zoom.us/hc/en-us/categories/200101697

